



### CONCENTRATION OF MARKET POWER IN THE EU SEED MARKET

#### **AUTHOR: IVAN MAMMANA**

STUDY COMMISSIONED BY THE GREENS/EFA GROUP IN THE EUROPEAN PARLIAMENT

# CONCENTRATION OF MARKET POWER IN THE EU SEED MARKET



#### INTRODUCTION

This study sheds light upon the increasing concentration of the EU seed market. It uses industry data to show that the mantra of the seed lobby and giant seed companies, that the EU market is healthy and diversified and is made up of some 7000 mainly small and medium enterprises (SMEs), is misleading. Notably, in the absence of freely available data and independently verifiable statistics, the European Commission is forced to rely upon industry statistics and further promotes the industry myth. This allows the corporations to dominate the narrative and manipulate the arguments to the general public on what is in their best interest.

The European Commission has been accused of drafting the seed marketing law¹ to benefit the big seed lobby, who in turn claim they are not a big lobby but a multitude of some 7000 medium and small players. The DG SANCO of the European Commission routinely contradicts itself when its representatives quote industry figures stating that there is no concentration in the EU market(s), while in their own impact assessment for the seed marketing regulation they state that 95% of the vegetable seed sector is controlled by a mere 5 companies.

In the case of maize, just 5 seed companies control around 75% of the EU market share. In the case of sugar beet, just 4 companies control around 86% of the market and 8 companies together control 99% of EU market.<sup>2</sup> In the vegetable sector for example, the agro-chemical/seed company Monsanto already controlled around 24% of the EU market as far back as 2005.

Why is it important not to have a concentrated market dominated by a few major players? Firstly, because a concentrated sector is not a healthy sector, in terms of competition and openness of the market. Secondly, because of the effects on the diversity of players in the seed sector and of the biological, especially genetic, diversity of our crops:

Globally, we have been seeing a steady decrease in agricultural and horticultural genetic diversity, both in terms of i) genetic variation within strains and also ii) the absolute numbers available for farmers and gardeners: Indeed, the UN's food and agricultural organisation, the FAO, estimates that the diversity of cultivated crops declined by 75% during the 20th century and that a third of today's diversity could disappear by 2050. According to the FAO<sup>3</sup>, more than 7000 species have been used in the history of humanity to feed us and meet basic human needs. At present, only 30 crops constitute 90% of the calories in the human diet, and only three species (rice, wheat, maize) account for more than half of the human calorie supply. The wealth of species that have contributed to humanity's balanced nutrition has therefore been severely eroded.

<sup>1.</sup> Proposal for a regulation of the European Parliament and the Council on the production and making available on the market of plant reproductive material (plant reproductive material law). COMI2013) 262 final. 2013/0137 (COD). http://eur-lex.europa.eu/LexUriSery

<sup>2.</sup> KWS data, 2013: http://www.kws.de/global/show\_document.asp?id=aaaaaaaaaaffxwn

<sup>3.</sup> First Report of the State of the World's Plant Genetic Resources for Food and Agriculture, FAO. 1997, http://apps3.fao.org/wiews/docs/SWRFULL2.PDF

#### CONCENTRATION OF MARKET POWER IN THE EU SEED MARKET

As Shiva et al write in "Law of the Seed 4": "Currently no more than 120 cultivated species provide 90% of human food supplied by plants, and 12 plant species and five animal species alone provide more than 70% of all human food. A mere four plant species (potatoes, rice, maize and wheat) and three animal species (cattle, swine and chickens) provide more than half. Hundreds of thousands of farmers' heterogeneous plant varieties and landraces, that existed for generations in farmers' fields until the beginning of the twentieth century, have been substituted by a small number of modern and highly uniform commercial varieties. The loss of agricultural biodiversity has drastically reduced the capability of present and future generations to face unpredictable environmental changes and human needs."

Commenting on the why biodiversity is important, they continue: "... meta-analyses published since 2005<sup>5</sup> have shown that, as a general rule, reductions in the number of genes, species and functional groups of organisms reduce the efficiency by which whole [ecological] communities capture biologically essential resources (nutrients, water, light, prey), and convert those resources into biomass. Thus biodiversity increases the stability of ecosystem functions through time."

We need that rapidly-eroding genetic diversity, a vital part of agro-biodiversity, for our long term food security, in order to mitigate risks of pest attack and crop failure from increased extreme weather events, and also to maintain genetic capital to adapt around challenges like climate change. We see breeding moving out of the hands of the users, the farmers who for many centuries have adapted seed to their own local climatic needs, and instead innovation risks becoming the exclusive preserve of the corporations, who are intent on promoting and providing for a market of industrial scale production, with tailor-made dependency on agrochemicals. The same interests who own the seed monopolies are those of the agro-chemical sector, indeed in some cases they are the same companies, in others the money used to develop seeds comes from the agro-chemical sector in an open collaboration.

If we look to the USA, we can see what a really concentrated seed market dominated by a few players looks like. One of the consequences is increased input costs for farmers, particularly the price of seeds: USA's Department of Agriculture figures show there have been real increases in seed prices paid by farmers in the USA. The 2009 report "Out of Hand" of the "National Family Farm Coalition" stated:

"This level of concentration has proven problematic, reducing choice and increasing prices for the average American farmer."

There are also consequences for research and development (R&D). According to a study by the USA's Department of Agriculture: "The most rapid increase in R&D was in crop breeding/biotechnology. Generally, the largest four to eight firms in each sector accounted for about three-fourths of the R&D in that sector (\$19.7 billion in 2007), with larger firms spending more than smaller firms on R&D as a

<sup>4.</sup> Shiva et al, 2013, The law of the Seed, Navdanya International, p. 9, http://www.navdanya.org/attachments/lawofseed.pd

Cardinale BJ, Duffy JE, Gonzalez A, Hooper DU, Perrings C, Venail P, Narwani A, Mace GM, Tilman D, Wardle DA, Kinzig AP, Daily GC, Loreau M, Grace JB Larigauderie A, Srivastava DS, Naeem S, 2012, Biodiversity loss and its impact on humanity, Nature 486: 59-67

<sup>6.</sup> Kristina Hubbard, 2009, Out of Hand: Farmers Face the Consequences of a Consolidated Seed Industry, http://farmertofarmercampaign.com/

percentage of product sales (with the exception of small biotechnology firms). Typically, the large firms are multinational operations with global R&D and marketing networks.<sup>7</sup>"

The U.S. Department of Justice announced in August 2009 that it would investigate alleged anticompetitive conduct in the seed industry largely because a few dominant companies control too much of the seed supply. The case was dropped at the end of 2012 without any explanation. The report "Out of Hand" states: "USDA figures show that the most substantial price increases occurred parallel with the rise of GM crop plantings, with the most significant price increases occurring within the last few years. ... corn [maize] seed prices in 2009 were more than 30% higher, and soybean seed nearly 25% higher, than 2008 prices. These mark the steepest year-to-year increases to date. Monsanto's dramatic price increases are unmatched."

In the EU the prices of seed and planting stock have also increased rapidly recent years: they rose by an average of 30.2% between 2000 and 2008 for the EU (based on Eurostat figures)<sup>8</sup>. As stated in a European Parliament briefing of 2011: "The increase in seed prices differed widely among Member States. Faced with these figures and with price increases for other inputs, some farmers are looking for ways to reduce their seed costs."

A report on farm inputs voted by the European Parliament in 2011 reached similar conclusions: "Total input costs for EU farmers climbed on average by almost 40% between 2000 and 2010: ... the increase in input costs within that decade reached ... almost 80% for synthetic fertilisers and soil improvers, ... almost 30% for seeds and planting stock and nearly 13% for plant protection products." Considering that seeds are becoming an input increasingly bred for dependence on other inputs, this is highly significant.

This study shows that the EU market — in reality a number of smaller Member State (MS) markets – is undergoing a concentration process, with some MS becoming much more concentrated than others. We use examples to illustrate this, by describing snapshots in two MS markets in different stages along this process, France and Poland. Using the seed lobby's own information, we can also see that the demarcation of an EU market as such is slightly illusionary, as dominant global seed companies, in close collaboration with dominant global agro-chemical companies, tailor seeds to be dependent on those agro-chemical inputs. It is without doubt a globalised market, where arms of global corporations use their worldwide networks to obtain, breed, multiply and distribute their seed: for example, source material may come from Italy, breeding and testing with pesticides may happen in Germany, multiplication may occur in Mexico, packaging in USA, and finally retail in the EU. Given this, we must not lose sight of the global picture which provides cause for concern, as the biggest 10 companies own up to 75% of the worldwide market share.

<sup>7.</sup> Keith Fuglie, Paul Heisey, John King, Kelly Day-Rubenstein, David Schimmelpfennig, and Sun Ling Wang, 2011, Research Investments and Market Structure in the Food Processing, Agricultural Input, and Biofuel Industries Worldwide: Executive Summary, Economic Information Bulletin No. (EIB-90) pg. 34, December 2011, http://www.ers.usda.gov/publications/eib-economic-information-bulletin/eib90/report-summary.aspx

<sup>8.</sup> Seed use by farmers in the European Union, European Parliament Library Briefing 28/10/2011 http://www.europarl.europa.eu/RegData/bibliotheque/briefing/2011/110229/LDM\_BRI(2011)110229\_REV1\_EN.pdf

<sup>9.</sup> Report of the European Parliament on the farm input supply chain: structure and implications 2011/2114(INI), rapporteur José Bové http://www.europarl.europa.eu/sides/getDoc.do?type=REPORT&reference=A7-2011-0421&language=EN

#### CONCENTRATION OF MARKET POWER IN THE EU SEED MARKET

This study also reveals that the misleading figure of "7000 seed companies", quoted by industrial representatives, institutions and politicians to imply the market is not concentrated, applies not only to breeders, but also to multipliers, processing/treating companies and traders, collectively labelled the 'European seed industry'.

It sheds light upon some of the markets for individual crops or groups of crops within the seed sector, where different rates of concentration can be seen. For example, although the wheat market is dominated to a lesser degree, in the extreme case of the UK, 45% of the market share belongs to a single company; meanwhile 95% of the EU vegetable seed market is in the hands of just 5 companies.

As American scholar Philip H. Howard wrote in 2009: "In the last 40 years, the commercial seed industry has transformed dramatically. It has shifted from a competitive sector of agribusiness, composed primarily of small, family-owned firms, to an industry dominated by a small number of transnational pharmaceutical/chemical corporations. These corporations entered the industry by acquiring numerous smaller seed companies, and merging with large competitors. This consolidation is associated with a number of impacts that constrain the opportunities for renewable agriculture. Some of these include declining rates of saving and replanting seeds, as firms successfully convince a growing percentage of farmers to purchase their products year after year; a shift in both public and private research toward the most profitable proprietary crops and varieties, but away from the improvement of varieties that farmers can easily replant; and a reduction in seed diversity, as remaining firms eliminate less profitable lines from newly acquired subsidiaries.\(^{10}

The question is therefore: is the EU seed market really as diversified as the European Commission wants lawmakers and the general public to believe? Or is this market in fact transforming rapidly from a seed sector with a large number of competing small firms and farmers into an oligopoly, increasingly dominated by a small number of transnational agro-chemical-seed firms?



#### Busting the myth of diversity in the EU seed market

This study shows how the seed market in the European Union is currently experiencing an increasingly high level of concentration. In the EU institutional debate, industry and the European Commission's DG SANCO (health and consumer affairs, the service of the European Commission leading on this dossier) often argue that the EU seed sector does not suffer from high concentration, and involves some 7000 small and medium sized companies.

This study will show that contrary to these claims, the largest global seed companies are dominating the EU market, and among them three are EU based. The idea of an "EU market" as such can be considered as rather an abstraction, as it is a de facto globalised market made up of smaller markets delimited by EU Member State (MS), or by crop species or groups of crop species (e.g. maize, grain, vegetables, etc), with mergers and acquisitions of those sub-markets occurring between the giants.

There is little transparency in the sector, as data and information on the biggest companies in the sector is considered to be commercially sensitive, and so it is difficult to obtain. As there are no freely available, independently verifiable figures, the Commission could be forgiven for peddling the myth of the sector lobby, ESA (European Seed association), as theirs is the only meta-data available. Since the Commission published the proposal for the new seed marketing legislation on May 2013<sup>11</sup> this has been one of the most controversial issues:

During the European Parliament's committee on agriculture and rural development (COM AGRI) meeting on 30th September 2013, a representative of the Commission stated that there are figures confirming that 30% of the total European seed market value is covered by multinational seed corporations, and that the rest of the market is covered by small and medium enterprises. This statement has never officially been backed up by any studies or data: indeed, confidential industry sources paint a different picture, stating that in Europe (including Turkey), the top 5 companies<sup>12</sup> control more than 50% of the market.

In a subsequent meeting of the European Parliament's COM AGRI on 26th November 2013<sup>13</sup>, the Commission stated that the high number of the small and medium enterprises operating in the EU seed sector was indicative of a low-concentration market.

The most important argument as to why the Commission statement is flawed is that even though seed production and marketing involves actors in many stages (plant breeding, seed production, seed conditioning, trading, retail, etc), in the end it is a few companies that control the seed market shares of the economically most important crops. It should also be considered that eleven Member States joined the EU only relatively recently and those Member States' agricultural markets were not yet integrated in the common market, meaning that existing EU directives on seed marketing were transposed differently into national laws. In addition, some Member States also allowed some leniency in the implementation of the directives, and made certain exemptions. This has created a complex picture of the EU seed market<sup>14</sup>.

The first part of this study gives a general description of the concentration phenomenon in the EU, with two snapshots from two EU Member States, one focusing on market concentration and the other focusing on the structure of the seed sector and the kind of enterprises active within it. The second part of the study focuses on three particular crops: maize, wheat and tomato. Those crops represent a large economic value for the EU<sup>15</sup> and also give three different perspectives on concentration trends.

#### Methodology of the study

In order to understand the concentration and consolidation dynamic in such a complex sector, this study focuses on the real market shares of the seed giants in different EU seed markets and describes the structure of the EU seed chain. In the second part of the study, the focus is mainly on who controls the commercialised seed varieties and on the real market shares of the mega-companies who own those varieties.

As mentioned above, there is little transparency in the sector. Clear data about the companies operating in the seed sector and their market share are not available because they are not published. The only actors who have information about market shares are the mega-companies themselves, and they rarely release such data into the public domain because they consider it to be commercially sensitive. Indeed, most of the data, information and figures used to determine market share for this study come from the analysis of financial reports, annual reports, investor presentations, articles and studies released by those companies. Other data comes from sources such as seed sector organisations<sup>16</sup>, NGOs, academics and intergovernmental organisations such as the ETC Group and the EU institutions.

- 11. The legislative proposal by the Commission was published only in May 2013: Proposal for a Regulation of the European Parliament and the Council on the production and making available on the market of plant reproductive material, COM (2013) 262 (final), http://ec.europa.eu/dgs/health\_consumer/pressroom/docs/proposal\_aphp\_en.pdf
- 12. Pioneer, Syngenta, Monsanto, Limagrain and KWS in 2011.
- 13. For more information see: http://www.europarl.europa.eu/ep-live/it/committees/video?event=20131126-1500-COMMITTEE-AGRI
- 14. Some civil society and sector organisations are also questioning the Commission line:
  - Closing in on our seeds, Corporate Europe Observatory, June 2013, http://corporateeurope.org/news/closing-our-seeds
  - Don't tow the corporate line on seed: MEPs must protect public goods. Seed is too important to leave to vested interests, Press Release of the International Federation of Organic Agriculture Movements EU Regional Group, November 27th, 2013, http://www.ifoam-eu.org/sites/default/files/page/files/ifoameu\_policy\_seed\_pr\_20131127.pdf
- 15. Maize alone represents a whole 26% of the economic value of the EU seed market. Wheat is the most widely cultivated agricultural crop in Europe and the tomato is the most widely cultivated vegetable in the EU.
- 16. KWS, 2013 data for vegetables, maize and sugar beet, http://www.kws.de/global/show\_document.asp?id=aaaaaaaaaaffxwn; and Impact assessment accompanying the proposal for a regulation of the European Parliament and of the Council on the production and making available on the market of plant reproductive material, European Commission, May 2013, http://ec.europa.eu/dgs/health\_consumer/pressroom/docs/proposal\_aphp\_ia\_en.pdf



This study has consolidated those limited sources of data and information available for some sections of the seed sector, since data or information on concentration at all levels is not available, be that in different crop species or groupings of seeds or in different Member State sub-markets of the EU "market", or indeed on the EU/European level. The analyses of the varieties of three crop species, - maize, wheat and tomato - are based on data on varieties registered in the EU common seed catalogue<sup>17</sup> and assess what proportion of those varieties are maintained by the biggest companies in the seed sector. The information coming from these analyses of the catalogue data was then compared with the real market shares of these companies in the markets of the three crop species.

The research supporting this study was carried out in November and December 2013.

#### The EU seed business is an international seed business

According to a recent publication of the European Parliament's internal policies department:

66 *In 2012, the value of the EU seed market reached around* € 7 billion. The EU market represents 20% of the global market. It ranks n°3 after the United States (27%) and China (22%), well ahead of the fourth market (Brazil, 6%) ... In an expanding world seeds market (+76%), the EU market grew by +45% between 2005 and 2012. **France** is by far the biggest market of the EU (nearly one third). A group of five Member States (France, Germany, Italy, Spain and the Netherlands) represents two thirds of the EU market. >> 18

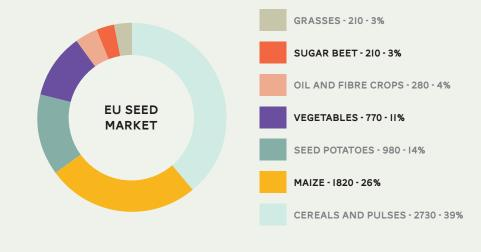


Figure 1: Breakdown of the EU seed market per crop. (figures are in million €)19

<sup>17. &</sup>quot;The common catalogues of varieties of agricultural plant and vegetable species list the varieties which can be marketed in the EU. Catalogues are based on the registration of plant varieties in EU countries after they have been technically examined there and notified to the Commission. They are published in the Official Journal", http://ec.europa.eu/food/plant/plant\_propagation\_material/plant\_variety\_catalogues\_databases/index\_en.htm

<sup>18.</sup> The EU Seed and Plant Reproductive Material market in perspective: a focus on companies and market shares, Directorate-general for internal policies of the European Parliament, November 2013, Brussels, p. 9, http://www.europarl.europa.eu/RegData/etudes/note/join/2013/513994/IPOL-AGRI\_NT(2013)513994\_EN.pdf

<sup>19.</sup> Ditto, as previous reference

BASED ON AVAILABLE INFORMATION ON MARKET SHARES, 40% OF THE TOTAL EU SEED MARKET CORRESPONDS TO EXTREMELY CONCENTRATED MARKETS.



Figure 2: EU market shares of the top companies in the maize, sugar beet and vegetable seed market, for the years 2012-2013<sup>20</sup>



The increase in size of the EU seed market and its role as the first global exporter of seed has put Europe at the centre of the international seed sector<sup>21</sup>. As observed by different intergovernmental institutions and studies at an international level, a large part of the market lies in the hands of a very small number of companies. This consolidation has happened in the last 15-20 years, starting in the nineties (table 1).

Two recent studies show that the largest 10 companies have a worldwide market share of between 62%<sup>22</sup> and 75.3%<sup>23</sup>: note that five of them are companies that produce both seeds and agro-chemicals, and the four biggest seed giants have a total market share between 48.2% and 58.2% according to the same studies.

With Europe being the world's leading exporter in seeds and the third biggest world market for seeds, the question of dominance of just a few players is a highly relevant one. It would be naïve to consider that such an important market is not highly interesting for the seed giants. Additionally, from a legislative perspective, critics claim that "for the past 50 years Europe has been a laboratory for seed laws that it subsequently imposes on the entire planet through free trade agreements" <sup>24</sup>. Indeed, the EU has both an economic footprint on the rest of the world because of its strong export role, and also a legislative footprint because of states outside the EU copying its laws in order to ease trade with the block.

<sup>20.</sup> KWS 2013 data for vegetables, maize and sugar beet, http://www.kws.de/global/show\_document.asp?id=aaaaaaaaaaffxwn and Commission staff working document impact assessment accompanying the document proposal for a regulation of the European Parliament and of the Council on the production and making available on the market of plant reproductive material, European Commission, May 2013, http://ec.europa.eu/dgs/health\_consumer/pressroom/docs/proposal\_aphp\_ia\_en.pdf

<sup>21.</sup> France is currently the largest world seed exporter and the Netherlands is the third largest (*La filière des semences affiche un excédent record de 836 M d'euros*, Agra Presse hebdo, Semaine du 25 novembre 2013 – N° 3423).

<sup>22.</sup> Fugeray-Scarbel et Lemarie, 2013: Évolution de l'organisation de la recherche et du secteur des semences.

<sup>23.</sup> ETC group, Putting the Cartel before the Horse ... and Farm, Seeds, Soil, Peasants, etc. Who Will Control Agricultural Inputs?, ETC Group, September 2013, http://www.etcgroup.org/sites/www.etcgroup.org/files/CartelBeforeHorse11Sep2013.pdf

<sup>24.</sup> Position on the marketing of seeds, plant health and controls, European Coordination Via Campesina, December 2012, http://www.eurovia.org/spip.php?article711



**Table 1:** Evolution of the market shares of the biggest seed companies in the world  $^{25}$ 

1985	\$M	SHARE OF GLOBAL SEED MARKET	1996	\$M	SHARE OF GLOBAL SEED MARKET	2009	\$M	SHARE OF GLOBAL SEED MARKET	2012	\$M	SHARE OF GLOBAL SEED MARKET
COMPANY	NET SALES		COMPANY	NET SALES		COMPANY	NET SALES		COMPANY	NET SALES	
PIONEER	735	4.1%	PIONEER	1500	5.0%	MONSANTO	7297	17.4%	MONSANTO (USA)	9800	21.8%
SANDOZ	290	1.6%	NOVARTIS	900	3.0%	DUPONT PIONEER	4700	11.2%	DUPONT PIONEER (USA)	7000	15.5%
DEKALB	201	1.1%	LIMAGRAIN	650	2.2%	SYNGENTA	2564	6.1%	SYNGENTA (CH)	3200	7.1%
UPJOHN ASGROW	200	1.1%	ADVANTA	460	1.5%	LIMAGRAIN	1155	2.8%	LIMAGRAIN (FRANCE)	1700	3.8%
LIMAGRAIN	180	1.0%	SEMINIS	375	1.3%	KWS	920	2.2%	WINFIELD (USA)	1300	3.5%
SHELL NICXERSON	175	1.0%	TAKII	320	1.1%	BAYER	645	1.5%	KWS (DENMARK)	1300	2.9%
TAKII	175	1.0%	SAKATA	300	1.0%	DOW	635	1.5%	DOW (USA)	1000	2.9%
CIBA GEIGY	152	0.8%	KWS	255	0.9%	SAKATA	485	1.2%	BAYER (GERMANY)	0.4	2.2%
VANDERHAVE	150	0.8%	DEKALB	250	0.8%	Land O'lakes	?	?	SAKATA (JAPAN)	0.4	1.0%
SHARE IN GLOBAL SEED MARKET (GSM) 12.5%				16.7%			<b>&gt;</b> 44%			62%	

# Mergers and acquisitions in the seed breeding and marketing sector

The consolidation of the seed giants is dependent on complex factors. One of the ways to expand control over the market is to invest in the hybridisation of certain crops, or in biotech products protected by patents. Generally, private companies working with varieties designed for industrial-scale production such as F1 hybrids need on average between 7 and 15 years to breed a new variety and place it on the market<sup>26</sup>. Indeed, if they are not backed up with public funds, actors need to invest considerable time and money to enter into the sector, especially at the beginning of the process. This creates a barrier impeding access to newcomers.

However for the largest seed giants, the breeding experience and the value of genetic resources can be easily acquired through merging with or acquiring of companies already in the market. In the last 20 years, the biggest seed companies have acquired smaller local seed companies all over the world. This strategy is an effective way to enlarge their market share but also to diversify their breeding and genetic know-how. A good example of this process is the history of the Limagrain group, which has acquired or taken over 15 seed companies since the 1990s<sup>27</sup>.

In addition, the biggest companies in the seed sector also build alliances<sup>28</sup>, often under the form of a joint venture or partnership, creating non-transparent oligopolies<sup>29</sup>. Such alliances include so-called "cross-licensing agreements". This kind of agreement is used in particular for transgenic seed traits, creating a network of relationships between seed companies.

66

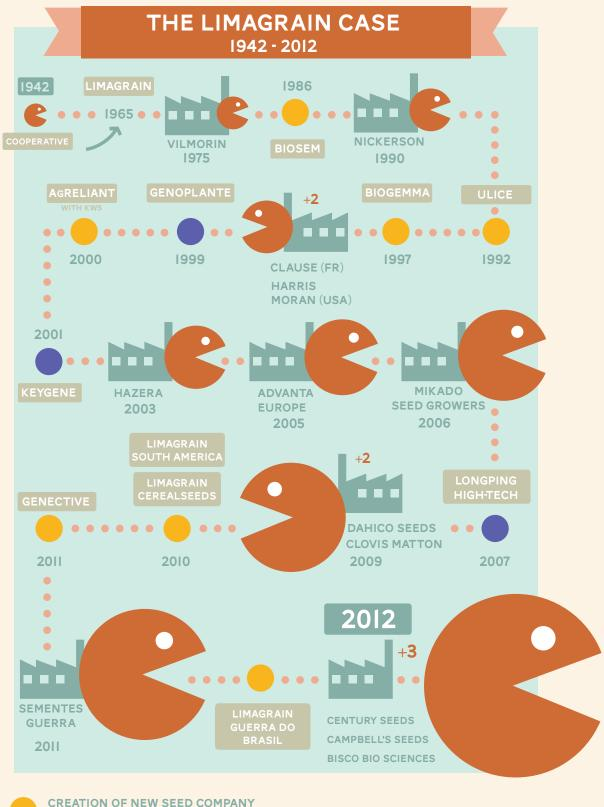
These agreements have increased with the development of adding multiple transgenes in crops. As stated by MONSANTO in its 2012 annual report: "With the exception of competitors in our Seminis and De Ruiter vegetable seed business, most of our seed competitors are also licensees of our germplasm or biotechnology traits" 30

Some of the interconnections between the largest companies at international level can be seen in the annexes.

- 26 "Plant breeding is the process in which different genetic varieties are combined (via amongst others crossing), following on from which the progeny displaying the best combination of traits are chosen (selection). In order to create a commercial variety, this process of crossing and selection has to be repeated several times, meaning that it takes on average between 7 and 15 years from the first crossing" (extract from: *Plantum NL position on patent- and plant breeders' rights*, Plantum 2009, http://www.plantum.nl/Content/Files/file/Standpunten/Plantum%20Position%20on%20patent-%20and%20plant%20breeders%20rights.pdf)
- 27. "This includes acquisition of Eureka, (USA), also Shamrock (USA), Link Seed (S. Africa), Century Seeds (India), Campbell's Seeds (USA), Bisco Bio Sciences (India), Brasmilho (Brazil), the maize business of Sementes Guerra, Dahlco Seeds (USA), Clovis Matton (Belgium), Advanta Europe, Hazera (Israël), Clause (France), Harris Moran (USA), and Nickerson. Source: *The construction of an international cooperative group*, Limagrain 2013, http://www.limagrain.com/limagrain/history/the-construction-of-an-international-cooperative-group/article-20/gb.html
- 28. Extract from *The EU Seed and Plant Reproductive Material (PRM) market in perspective: a focus on companies and market shares*, Directorate-general for internal policies of the European Parliament, November 2013, Brussels, p. 5, http://www.europarl.europa.eu/RegData/etudes/note/join/2013/513994/IPOL-AGRI\_NT(2013)513994\_EN.pdf
- 29. Commission staff working document impact assessment accompanying the document proposal for a regulation of the European Parliament and of the Council on the production and making available on the market of plant reproductive material, European Commission May 2013, Brussels, p. 31, http://ec.europa.eu/dgs/health\_consumer/pressroom/docs/proposal\_aphp\_ia\_en.pdf
- 30. Extract from *The EU Seed and Plant Reproductive Material (PRM) market in perspective: a focus on companies and market shares*, Directorate-general for internal policies of the European Parliament, November 2013, Brussels, p. 5



#### **CONSOLIDATION OF SEED COMPANIES IN THE EU MARKET**









The seed sector is dominated by giant companies which over time have acquired smaller companies along the seed supply chain, e.g. seed breeders, biotech research companies, etc. (vertical and horizontal integration). They also very often establish alliances with other companies in the sector through outsourcing and partnerships. Additionally seed giants collaborate with each other in different ways (joint ventures, cross-licensing agreements, etc.).

This means that large corporations operate throughout the whole seed chain.

## THE STRUCTURE OF THE SEED SECTOR

#### BREEDING COMPANIES

AT THE BEGINNING OF THE SEED CHAIN, THEY CREATE NEW VARIETIES AND PRODUCE SEEDS.

Breeders create the added value in the seed sector. Breeding companies own the intellectual property rights on varieties, and benefit from the largest sales margins on the products.

The number of seed breeders IS VERY SMALL.

IT IS NOT POSSIBLE TO FIND OUT WHICH OF THESE ENTERPRISES ARE INDEPENDENT.

Among the 72 enterprises, Clause, Eurodur, Limagrain Europe and Vilmorin SA belong to the same group. Some of the enterprises are public hodies, such as INRA and CIRAD.

ONLY 72/565 of SEED ENTERPRISES IN FRANCE

IN FRANCE
(the world's leading
seed exporter and the EU's
biggest seed market)
ARE ACTUALLY
BREEDERS

## **‡2** PRODUCTION/TREATING •••••

THEY PRODUCE SEEDS MOST OFTEN UNDER CONTRACTS WITH SEED GROWERS.

They can also sort, process, package and market them. Many of the enterprises involved are micro-enterprises located in Poland, Hungary and Romania.

SEED TRADERS / •·············

THEY SELL SEEDS TO FARMERS AND OTHER USERS.



#3 SEED GROWERS / MULTIPLIERS

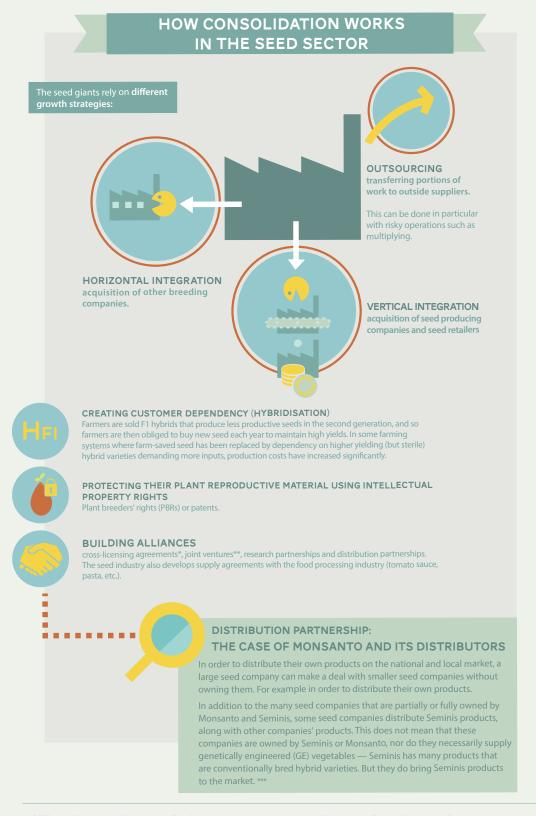
THEY PRODUCE SEEDS IN THEIR FIELDS from seed provided by production companies.



#### The process of concentration in the EU seed market

The European Union seed sector has also undergone a concentration process, demonstrated by the acquisition of independent companies operating in the EU by a few large groups over the last 20 years. Smaller companies were bought up both by European and non-European seed giants in close collaboration - or even directly including - agro-chemical companies, in line with the concentration process occurring at the international level. The best examples of acquisitions are the cases of Limagrain buying up Nickerson in 1990, then Bayer buying up Nuhmens in 2002, and Monsanto acquiring Seminis in 2005 and De Ruiter in 2008<sup>31</sup>. These cases all concerned plant breeding companies with a large market in the EU.

While those cases are easy to track because they were announced on the websites of the companies, others are hidden behind a complex web of acquisitions and distribution strategies. Further examination of the partners of Seminis and De Ruiter Seeds shows that the company Volmary/Nebelung is mentioned as a trading partner. Volmary/Nebelung owns the garden seed brands Sperli and Kiepenkerl, which were independent companies until a few years ago, and are well-known to hobby gardeners. Volmary/Nebelung therefore sells Monsanto's and other companies' seeds without customers being able to know the origin of the seeds they are buying and who controls them. At the same time, very few open-pollinated varieties are now offered through these two brands, despite the fact that until only a few years ago, Kiepenkerl and Sperli offered both hybrids and openpollinated varieties<sup>32</sup>.



<sup>\* &</sup>quot;When used in the context of patents, a cross-licensing agreement is an agreement pursuant to which two or more license holders exchange licenses so that each party may benefit from the other's patent. Generally, the patents that each party owns cover different essential aspects of a given commercial product. Therefore, by cross licensing, each party maintains their freedom to bring the commercial product to market. Pursuant to cross licensing, neither party pays monetary royalties to the other party". Extract from uslegal.com, http://definitions.uslegal.com/c/cross-licensing-agreement/

<sup>\*\* &</sup>quot;A business arrangement in which two or more parties agree to pool their resources for the purpose of accomplishing a specific task" (http://www.investopedia.com/terms/j/jointventure.asp). For istance KWS and Limagrain have set up a joint venture, Genective, in order to develop GMO traits primarily intended for maize seeds (http://www.anaentive.org/abstut.pc/).

<sup>\*\*\*</sup> Extract from Monsanto's Seed Company Subsidiaries. Food and water Watch, April 2013. http://www.foodandwaterwatch.org/doc/MonsantoSeedsFS.pdf



#### Concentration in the EU crop seed markets

Focusing on the market share, the information available from companies and public institutions shows that the seed markets for economically important crops as maize, sugar beet and vegetables have undergone a considerable level of concentration. In the first two cases, of maize and sugar, this is connected to the capacity of the industrial scale seed companies to produce hybrid varieties of those crops<sup>33</sup>. In the case of maize, just 5 seed companies have around 75% of the EU market share. In the case of sugar beet, just 4 companies own around 86% of the market and 8 companies own 99% of EU market<sup>34</sup>. In the vegetable sector for example, the agro-chemical/seed company Monsanto already controlled around 24% of the EU market after its acquisition of company Seminis in 2005<sup>35</sup>.

According to the European Commission, "Vegetable seeds are mainly multiplied outside the EU in a wide range of countries in which labour costs are lower than in the EU. The produced seeds are shipped to the EU, mainly to the Netherlands, for treating, sampling and packaging and re-exported to their final destination in the EU or outside the EU. The production has a value of about € 1 billion. The main producers are FR, IT, NL, HU DK and PL.The five biggest companies have 95% of the seed market."<sup>36</sup>

This is an astonishingly high level of concentration, contrary to claims that there is no concentration in the EU market so the vegetable seed market is in fact not at all highly diversified.

This is connected to the big investments that industrial scale seed companies, in particular agrochemical corporations such as Monsanto and Syngenta, have made to create new hybrid varieties in many vegetables, but especially tomatoes.



European Commission impact Assessment  $^{\rm 32}$ 

A lower degree of concentration can be seen in cereals<sup>37</sup> because there are no good hybrids of wheat, the largest cereal market, and farmers can easily reproduce farm-saved seeds and find productive non-hybrid conventional seed on the market<sup>38</sup>. However in recent years, some companies (Limagrain, KWS and RAGT) have gained large market shares in this sector<sup>39</sup>. For example, Limagrain is the largest wheat seed producer in the world and owns around 16.5% of the EU-27 market share<sup>40</sup>. More information can be found below on the specific section on the EU wheat seed market.

- 33. "Essentially, hybridization is a traditional breeding process in which inbred lines are crossed to create seed varieties with greater yield potential than exhibited by either parent". "From the perspective of the seed firms, hybridization had two commercial advantages. First, simple examination of a hybrid seed does not reveal its lineage, thus offering companies proprietary control over the seeds they develop. Second, the enhanced vigor of hybrid seed is not transmitted to its offspring, thereby requiring farmers to buy new seed every year to ensure continued vigor. Crops cultivated from seed saved from a hybrid crop grown in the previous year are typically less vibrant and significantly lower in yield". Extracts from *The Seed Industry in U.S. Agriculture: An Exploration of Data and Information on Crop Seed Markets, Regulation, Industry Structure, and Research and Development,* J. Fernandez-Cornejo, 2004, U.S. Department of Agriculture Agriculture Information Bulletin Number 786, p. 2, http://www.ers.usda.gov/publications/aib-agricultural-information-bulletin/aib786.aspx#.Us02yvTuJ9A
- 34. KWS, 2013 data for vegetables, maize and sugar beet, http://www.kws.de/global/show\_document.asp?id=aaaaaaaaaaffxwn; and Impact assessment accompanying the proposal for a regulation of the European Parliament and of the Council on the production and making available on the market of plant reproductive material, European Commission, May 2013, http://ec.europa.eu/dgs/health\_consumer/pressroom/docs/proposal\_aphp\_ia\_en.pdf
- 35. Philip H. Howard, Visualizing Consolidation in the Global Seed Industry: 1996-2008, Sustainability journal, 2009, 1, 1266-1287, Basel. http://www.mdpi.com/2071-1050/1/4/1266/pdf
- 36. Commission staff working document: impact assessment accompanying the document proposal for a regulation of the European Parliament and of the council on the production and making available on the market of plant reproductive material, European Commission, May 2013, Brussels, p. 32, http://ec.europa.eu/dgs/health\_consumer/pressroom/docs/proposal\_aphp\_ia\_en.pdf

#### The French case

Data at EU level are not available for all crops. However, it is possible to analyse the consolidation of giant seed companies in some EU countries which are important for the sector, such as France:

France represents the largest seed market in the EU, at 31% of the EU market. Based on figures published by the European Parliament using GNIS<sup>41</sup> data, it can be seen that France is experiencing a high level of market concentration, where only three companies - Limagrain, Dupont, Syngenta (including Maisadour) - own 47% of the French market. The core business of these companies are profitable crops, such as maize and other cereals. However, both Limagrain and Syngenta also have large market shares in the vegetable seed market.

Table 2: Estimated market shares of seed companies in France (2011)<sup>42</sup>

COMPANY NAME	TOTAL TURNOVER IN FRANCE ( € MILLION )	ESTIMATED MARKET SHARE ( ALL CROPS )	CUMULATED SHARE			
LIMAGRAIN	413	19%	19%			
SYNGENTA	342	16%	35%			
DUPONT-PIONEER	186	8%	43%			
RAGT	135	6%	49%			
EURALIS	115	5%	54%			
DESPREZ	96	4%	58%			
MAISADOUR	85	4%	62%			
CAUSSADE	80	4%	66%			
MONSANTO	74	3%	69%			
SOURCE: EXTRAPOLATION BY EP POLDEP B , BASED ON GNIS DATA						

<sup>37.</sup> Defined as wheat, barley, oats, rye, rice, i.e. excluding maize, as per the French classification "céréales à paille"

<sup>38.</sup> While they wait in expectation for the EU to relax its stance on GM and new biotech products, the large seed companies have set their sights on hybridising wheat seeds in order to gain more market share. In 2011 the Limagrain chief executive stated that "developing hybrid wheat is a huge challenge – the genome is more complicated than that of maize – but if it can be done it has the potential to deliver significant benefits." (http://www.farminguk.com/news/Limagrain-chief-executive-puts-wheat-at-heart-of-group-strategy\_21098.html). Therefore developing hybrid wheat seed is the strategic objective of agro-industry, to push out the practice of farm saved seeds from the European farming model, where it is currently very popular with farmers.

<sup>39. 2011-2012</sup> annual report, Vilmorin 2012, http://www.vilmorin.info/vilmorin/CMS/Files/publications/publications%20et%20analyses/rapports%20annuels/Vilmorin\_annual\_report\_2011\_2012.pdf

Å propos: Limagrain and wheat, Limagrain March 2013, p. 2, http://limagrainchina.cn/wp-content/uploads/2013/07/a-propos-ble-2012-gb.pdf

<sup>41.</sup> GNIS, the Groupement National Interprofessionnel des Semences et plantes, is the umbrella organisation of the French seed industry.

<sup>42.</sup> The EU Seed and Plant Reproductive Material (PRM) market in perspective: a focus on companies and market shares, Directorate-general for internal policies of the European Parliament, November 2013, Brussels, Pg 14, http://www.europarl.europa.eu/RegData/etudes/note/join/2013/513994/IPOL-AGRI\_NT(2013)513994\_EN.pdf



#### Biotech and concentration

The multinational companies operating in the EU have managed to dominate a large part of the seed market mainly by buying up other seed companies. The EU system is less affected by this concentration and consolidation process compared to the USA<sup>43</sup>. This may be linked to "...the emergence of biotechnologies as the key driver of the consolidation process that has taken place in the global seed industry"<sup>44</sup>. As stated by the European Parliament policy department: because the EU has to some extent protected itself, at least in refraining from cultivating GM crops on a large scale, concentration has so far not been as profound in the EU as in the USA. The existence of the European common catalogue in itself has not defended the European seed sector against the concentration process, but has obliged multinational companies to adapt their strategies to this market: their strategy has been to focus more on the acquisition of local companies and on improving hybrids of conventional varieties. For instance, in July 2013, Monsanto confirmed that they are "actually expanding… [their] operations in the conventional seed business in Europe, … investing several hundred million dollars there over a decade to expand our conventional seed production and breeding… The EU today is effectively a conventional seed market".<sup>45</sup>

Despite this, many of the giant seed corporations operating in the EU expect that this market will be soon open to GM seeds. This is the case for Limagrain, who are developing research programmes in order to create new GM varieties specifically for the European market.<sup>46</sup>

<sup>43.</sup> Seed giants vs. U.S. farmers, Center for food safety & Save our Seeds 2013, http://www.centerforfoodsafety.org/files/seed-giants\_final\_04424.pdf

<sup>44.</sup> The EU Seed and Plant Reproductive Material market in perspective: a focus on companies and market shares, Directorate-general for internal policies of the European Parliament, November 2013, Brussels, p. 7, http://www.europarl.europa.eu/RegData/etudes/note/join/2013/513994/IPOL-AGRI\_NT(2013)513994\_EN.pdf

<sup>45.</sup> Monsanto Business in Europe, MonsantoBlog.com July 2013, http://monsantoblog.com/2013/07/18/monsantos-business-in-europe/

<sup>46.</sup> Document de référence 2012-2013, Vilmorin & Cie November 2013, p. 22, http://www.vilmorin.info/vilmorin/CMS/Files/publications/publications%20et%20analyses/rapports%20annuels/VILMORIN RA2013 Complet def.pdf

#### The myth of 7000 European seed companies in the EU

The European seed lobby group, the European Seed Association, repeatedly states that the EU seed sector is highly diversified because of the apparently large number of enterprises in the sector - 7000 - and because of the large proportion of micro enterprises among them, more than 70%<sup>47</sup>. The same claims are repeated by organisations and individuals lobbied by them, in the absence of alternative and independently verifiable statistics: for example during a recent debate on the review of the seed marketing law in the European Parliament in November 2013, representatives from both the European Parliament and the Commission referred to the same figures.

However, as mentioned above, the seed sector consists of many different sub-sectors, characterised by strong links between enterprises with different tasks along the seed chain. So it is often the case that a big enterprise, breeding a seed variety and selling the seeds under its own brand name, subcontracts smaller enterprises in order to delegate or externalise tasks. Considering the segmentation of the seed sector, the diversity of crop varieties and the differences between climatic and agricultural conditions throughout 28 EU Member States, 7000 companies does not appear to be a huge number, especially as that number includes not only breeders<sup>48</sup> but also maintainers, multipliers and traders. Therefore it does not seem credible to use this number to counter the claim that very few companies dominate the seed chain. Indeed, many of the 7000 companies seem to work for a small number of breeders.

This figure of 7000 companies rather provides an explanation of how the sector works, but does not illustrate the diversity of the sector itself. Therefore, given the breakdown into roles and functions of the 7000 companies and their relationships of dependency and ownership, the figure cannot be used as an indicator of the health of the sector.

Without more information available on the role of those 7000 companies, it is not possible to find out exactly how many of them are operational, in which section of the seed sector they work, and who orients and controls their work.

Table 3: Breakdown of seed companies in EU Member States<sup>49</sup>

MEMBER STATES	NUMBER OF SEED COMPANIES		
POLAND, ROMANIA	AROUND 2000		
HUNGARY	AROUND 800		
UNITED KINGDOM	AROUND 600		
FRANCE, ITALY, GERMANY, NETHERLANDS, SLOVAKIA	BETWEEN I20 AND 350		
OTHER MEMBER STATES	LESS THAN 60		
SOURCE: EXTRAPOLATION BY EP POLDEP B , BASED ON DATA FROM EUROPEAN COMMISSION IMPACT ASSESSMENT SWD (2013) 162, 2013			

- 47. Official controls: Impact on food business operators seeds and plants, the European Seed Association's presentation to the European Parliament, 14 October 2013, http://www.europarl.europa.eu/meetdocs/2009\_2014/documents/envi/dv/envi20131014\_doc14\_biloni\_/envi20131014\_doc14\_biloni\_en.pdf
- 48. As defined by the OECD "the maintainer of a variety is a person or an organisation responsible for maintaining the variety and ensuring that it remains true to type throughout its full life-span and in the case of hybrid varieties that the formula for hybridisation is followed. Maintenance may be shared." http://www.oecd.org/agriculture/code/33999126.PDF
- 49. The EU Seed and Plant Reproductive Material (PRM) market in perspective: a focus on companies and market shares, Directorate-general for internal policies of the European Parliament, November 2013, Brussels, pg. 2. http://www.europarl.europa.eu/RegData/etudes/note/join/2013/513994/IPOL-AGRI\_NT%282013%29513994\_EN.pdf

#### The Polish case - a very small percentage are breeders

European Commission data from 2013 shows that the majority of EU seed companies, around 4800 (68%), are located in Poland (around 2000), Romania and Hungary. All these companies taken together represented only 8% of the value of the EU-27 seed market, with a large percentage of them being micro-enterprises<sup>50</sup>.

Consulting the Polish catalogue for agricultural plant species<sup>51</sup> reveals that from a total number of 124 companies involved in maintaining seed varieties<sup>52</sup>, only 18% (23 companies) are Polish. The Polish vegetable species catalogue also shows only 35 Polish registered maintainers. This means that out of the 2000 Polish seed enterprises, at most 58 less than 3% are involved in breeding (this could be an overestimation since some companies might be involved in maintaining both agricultural and vegetable varieties).<sup>53</sup> In addition, the European Commission recognised in the impact assessment of the legislative proposal on its seed marketing law that "companies in the new Member States such as Poland, Hungary and Romania are not research intensive and a large proportion are likely seed multipliers or seed traders".<sup>54</sup> This shows that a large percentage of these companies are not actually involved in plant breeding as such.

Further analysis of the data on the 7000 EU seed enterprises shows that only a small number of them are actually involved in breeding, where most of the added value of the seed sector is to be found. This means that only a small number of companies are creating new varieties. Therefore the figure of 7000 companies cannot be used as an indicator of the number of breeders contributing to biodiversity. In addition, even when (a small number of) breeders are producing new varieties, this does not necessarily mean more biodiversity in agriculture, as is sometimes claimed, because those varieties may not appear in the fields despite being listed in the EU Common Catalogue.

In France, the world's leading seed exporter and Europe's biggest seed market, there are only 72 enterprises working on new varieties of all commercial species. Additionally, between 2006 and 2012, the number of seed companies in the whole seed sector in France had decreased by 3.6%.<sup>55</sup> It is not possible to find out which of these enterprises are independent. Among the 72 enterprises working on new varieties, Clause, Eurodur, Limagrain Europe and Vilmorin SA are owned by the same corporation. Some of the enterprises are public bodies: INRA and CIRAD.

The concentration in the seed breeding sector can be tracked through the requests of companies for plant breeder rights for commercially important species. For instance, between 2000-2011 just 5 companies applied for 83% of the plant breeder rights (PBR)<sup>56</sup> for tomato varieties (the most profitable vegetable species) in the Netherlands<sup>57</sup>. At EU level this concentration effect was even more pronounced, with the top 5 seed companies applying for 91% of intellectual property right (IPR) protection. In 2011, Monsanto and Syngenta were responsible for 57% of PBR applications for tomato, against only 12% in 2000.<sup>58</sup>

- 50. The average company has an annual turnover of under 130 000 Euro. The European Commission draft legislation intended to define the niche market as micro enterprises, i.e. any enterprises that have a max. of 10 employees and a yearly turnover of max. 2 million Euro, http://ec.europa.eu/enterprise/policies/sme/facts-figures-analysis/sme-definition/
- 51. For the species covered by EU seed marketing Directives, registration of varieties in the EU Common Catalogue is a precondition for marketing seed. The common catalogue is divided in two sections: one for 'agricultural plant species' and one for 'vegetable species'. For agricultural plant species, every new variety needs to satisfy a variety performance requirement, the so-called value of cultivation and use (VCU), before being registered. For vegetable crops, the VCU tests are not required and seed can be commercialised in the same way as standard seeds.
- 52. As defined by the OECD "the maintainer of a variety is a person or an organisation responsible for maintaining the variety and ensuring that it remains true to type throughout its full life-span and in the case of hybrid varieties that the formula for hybridisation is followed. Maintenance may be shared", which means the two different actors, for instance a public body with a private company, can be involved in maintaining the same variety. http://www.oecd.org/agriculture/code/33999126.PDF
- 53. A similar situation exists in Romania, where 81 maintainers are listed in the national list of agricultural plant species. In that case local maintainers represent 35% of the total seed enterprises in the country. (Staff working document of the impact assessment accompanying the proposal for a regulation of the European Parliament and of the Council on the production and making available on the market of plant reproductive material, European Commission, May 2013, Brussels, http://ec.europa.eu/dgs/health\_consumer/pressroom/docs/proposal\_aphp\_ia\_en.pdf)

## Concentration in the EU in figures: the cases of maize, wheat and tomato

This part the study looks at two sets of data:

- 1) who controls commercialised varieties and
- 2) the real market shares of the companies who own these varieties. The study focuses on three particular crops: maize, soft wheat and tomato.

## Analysing the European Common Catalogue and the EU market share

As any plant variety marketed in the EU must be listed in the European Common Catalogue (see box on the common seed variety catalogue and biodiversity), that catalogue can be used to analyse the companies owning and registering the varieties marketed in the EU (although it contains no data on market shares of each variety). For each variety, the catalogue shows the maintainer (the person or the organisation responsible for maintaining the variety) which normally corresponds to the company selling the variety under its brand name (in some cases maintainers are different from the breeders). The varieties in the catalogue are bred by or belong to private companies, are possibly protected by IPRs, and can be part of the public domain; they can be maintained on behalf of individuals, private companies or public research institutions. Indeed, particularly in the new EU Member States, it is largely public bodies that are involved in breeding new varieties and registering them in the catalogue. This is especially the case for maize and wheat, where different public institutes act as maintainers for some local varieties.

In addition, the number of the varieties present in the catalogue does not correspond to the number of the varieties really marketed in Europe. Experts have suggested that a company or public body could have the interest to maintain certain varieties without commercialising them.<sup>60</sup>

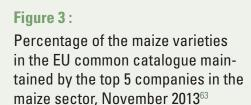
Analysing the catalogue helps to understand the market power of a small number of companies that can own hundreds of varieties of the same crop. A company with a larger number of varieties has more opportunities to increase its own market share.

The information on market share is either somewhat fragmented or not available. Despite this, the information available still has the capacity to show how the seed giants are conquering large portions of the EU seed markets.

- $54. \ http://ec.europa.eu/dgs/health\_consumer/pressroom/docs/proposal\_aphp\_ia\_en.pdf$
- 55. Estimations based on GNIS figures: Les structures de la profession semencière Campagne 2011/12, GNIS 2013, http://gnis.fr/index/action/page/id/56.
- 56. "Plant Breeder's Rights are intellectual property rights given to a person who has developed a variety", more information: http://www.worldseed.org/isf/intellectual\_property.html
- 57. The Netherlands is an emblematic country for vegetable seeds. Around 40% of vegetable seed sold on the world market originates from here. (*Plant reproduction materials, a Dutch motor for export and innovation*, Lei & Wageningen UR, February 2012, http://www.plantum.nl/Content/Files/file/Plant%20reproduction%20materials.pdf)
- 58. Concurrentie in de kiem, V. Kocsis, J. Weda & R. van der Noll, Ministerie van Economische Zaken, February 2013, http://www.rijksoverheid.nl/documenten-en-publicaties/rapporten/2013/06/05/concurrentie-in-de-kiem.html
- 59. Commission staff working document: impact assessment accompanying the document proposal for a regulation of the European Parliament and of the Council on the production and making available on the market of plant reproductive material, European Commission May 2013, Brussels, p. 32, http://ec.europa.eu/dgs/health\_consumer/pressroom/docs/proposal\_aphp\_ia\_en.pdf
- 60. Rapf K., The biodiversity perspective, A museum attraction or the future of food security for mankind?, Arche Noah, presentation to European Parliament, November 2013, http://www.europarl.europa.eu/document/activities/cont/201311/20131129ATT75256/20131129ATT75256EN.pdf

#### Maize

Around 13 million hectares in the EU, making up 13% of the total cultivated area. The maize seed sector corresponds to 26% of the whole EU seed market. The seed industry has invested millions in this crop, by producing hybrids. Figures from the European Common Catalogue show that 5 corporations control around 51.4% of the maize varieties: Pioneer (12.2%), Syngenta (11.5%), Limagrain (9.7%), KWS (8.9%), Monsanto (8.95%). This means that those 5 companies own more than half of the total number of maize varieties that are marketable in the EU (there are 4975 in the catalogue). As stated above, it is important to point out that the number of varieties in the catalogue does not necessarily equal the number of varieties in the fields. Nevertheless, the EU market shares<sup>61</sup> of the same companies shows that they control 74% of the market.<sup>62</sup>



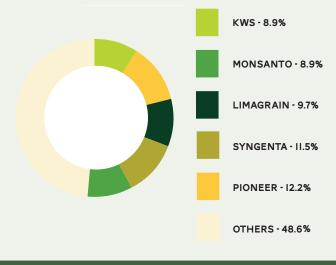




Figure 4: Market shares of the top 5 companies in the EU maize seed market, 2012/2013<sup>64</sup>

- 61. Data based on cultivated acreage.
- $62.\ KWS\ data,\ 2013:\ http://www.kws.de/global/show\_document.asp?id=aaaaaaaaaaffxwn$
- 63. Own elaboration based on data from the EU common catalogues of varieties of agricultural plant and vegetable species.
- 64. KWS data, 2013: http://www.kws.de/global/show\_document.asp?id=aaaaaaaaaaffxwn

The case of maize is often used by the corporations and their lobby as an example of a high biodiversity crop, since around 5000 varieties are registered in the catalogue. But no information about intervarietal genetic diversity is available in order to support this. Almost all varieties in the catalogue are hybrids and half of them belong to the top 5 corporations. In this case, the large number of varieties is more a measure of the profitability of this crop than its agro-biodiversity value or genetic diversity. Today it is almost impossible for a farmer to find a non-hybrid maize variety.

#### Wheat

Wheat<sup>65</sup> is the most widely cultivated crop in the EU, at around 22 million hectares.<sup>66</sup> Despite the importance of the crop, the number of varieties in the catalogue is smaller (2046) than for maize. The case of wheat is used to show that concentration in the seed market is not yet occurring in Europe. But the fact is that the industrial-scale seed industry has not yet managed to introduce high yielding hybrids to the market, and farmers can easily save their own seeds for the next sowing. Therefore the wheat seed market is less profitable for the industry compared with the maize seed market. Around 50% of the European wheat market is made up farm-saved seeds.<sup>67</sup> Despite that, just two groups, Limagrain and KWS, control around 11.49% of the varieties (Limagrain 7.04% and KWS 4.45%). Monsanto and Syngenta have a small number of varieties registered. Considered in isolation, these figures on numbers of varieties could indicate that there is little concentration in this sector; but looking at the market share of the dominant companies changes that perspective:: Limagrain alone owns 16.5% of the EU market share, for example.<sup>68</sup> No data were found concerning KWS at EU level, but in the first three wheat-producing Member States (Germany, France and UK), KWS has an average market share of around 20%, while in the UK, KWS has an incredible 45% of the market share.<sup>69</sup> From the financial reports of the biggest companies in the EU, it emerges that they consider the wheat market to be strategic in the future.<sup>70</sup>

However, despite the lower profitability of the wheat seed market, it can be concluded that some companies such as Limagrain and KWS acquired a dominant position in this market and can count on a genetic stock of more than 200 varieties. This sector also suffers from the problem of decreasing genetic diversity: as far back as the 1990s, 90% of the total wheat area in Ireland, one of the largest EU wheat producers, was sown with just six varieties; this decreases agro-ecosystem resilience and leaves it susceptible to pest attack, so decreasing long term food security.<sup>71</sup>

- 65. In this section the term wheat refers to common or soft wheat (*Triticum aestivum*), as opposed to durum wheat. The analysis of the catalogue only focuses on that species.
- 66. 2011-2012 annual report, Vilmorin 2012, http://www.vilmorin.info/vilmorin/CMS/Files/publications/publications%20et%20analyses/rapports%20annuels/Vilmorin\_annual\_report\_2011\_2012.pdf
- 67. Document de référence 2012-2013, Vilmorin & Cie November 2013, p. 22, http://www.vilmorin.info/vilmorin/CMS/Files/publications/publications%20et%20analyses/rapports%20annuels/VILMORIN\_RA2013\_Complet\_def.pdf
- 68. This is the market share of Limagrain in EU market of soft wheat (*Triticum aestivum*) not including durum wheat (*Triticum durum*) markets. À propos: Limagrain and wheat, Limagrain March 2013, p. 2, http://limagrainchina.cn/wp-content/uploads/2013/07/a-propos-ble-2012-gb.pdf
- 69. KWS data, 2012: http://www.kws.de/global/show\_document.asp?id=aaaaaaaaaaamlooq
- 70. 2011-2012 annual report, Vilmorin 2012, http://www.vilmorin.info/vilmorin\_cCMS/Files/publications/publications%20et%20analyses/rapports%20annuels/Vilmorin\_annual\_report\_2011\_2012.pdf
- 71. Shiva V. et al, The law of the Seed, Navdanya International, 2013, p.11, http://www.navdanya.org/attachments/lawofseed.pdf



Figure 5:

Percentage of the wheat varieties in the EU common catalogue maintained by the top 5 companies in the wheat sector, November, 2013<sup>72</sup>

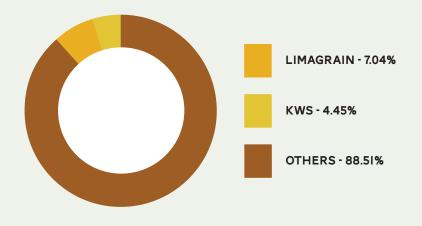
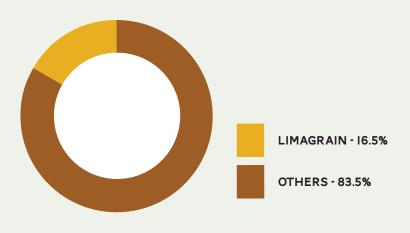
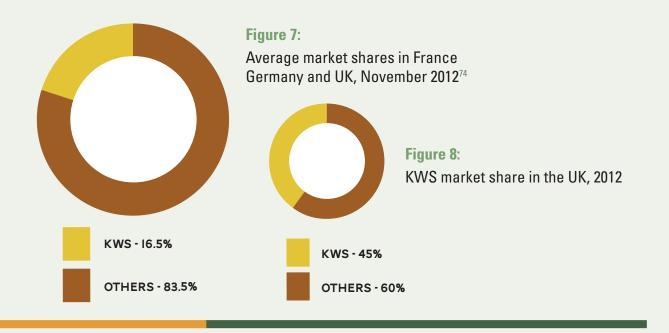


Figure 6: Limagrain market shares in the EU wheat market, 2011-2012<sup>73</sup>





<sup>72.</sup> Own extrapolation based on data from the EU common catalogues of varieties of 'agricultural plant' and 'vegetable' species.

<sup>73.</sup> This is the EU market share of Limagrain in the soft wheat (Triticum aestivum) not including durum wheat (Triticum durum) markets. À propos: Limagrain and wheat, Limagrain, March 2013, p. 2, http://limagrainchina.cn/wp-content/uploads/2013/07/a-propos-ble-2012-gb.pdf

<sup>74.</sup> KWS data, 2012: http://www.kws.de/global/show\_document.asp?id=aaaaaaaaaaamlooq

#### **Tomatoes**

The vegetable seed sector represents 11% of the EU seed market. This sector is experiencing a high degree of concentration, as 95% of the EU market is in the hands of only five companies. The tomato is the vegetable species with the biggest economic value in the EU. Analysis of the common EU catalogue reveals that just 5 large companies control 45% of the tomato varieties (Monsanto, Syngenta, Limagrain, Bayer and RijkZwaan). Monsanto controls 20% of the varieties listed in the catalogue. Unfortunately data on the market shares of these companies in the tomato sector are not available.

Despite this, general estimations about the degree of concentration in the vegetable sector are possible, based on applications for intellectual property rights:

As stated above, Monsanto, Syngenta and Bayer are actively applying for the protection of new varieties of tomato and vegetables, at a higher rate of requests compared to the average rate of requests. This indicates that agro-chemical multinationals are targeting in the EU vegetable seed sector.

However, there are some European companies that have important assets in the EU vegetable seeds market, such as Rijk Swan, Enza Zaden and Gautier. These companies have so far managed to remain independent despite giants such as Syngenta and Monsanto, but if one of these were to become assimilated into the larger corporations, then the degree of concentration would obviously be even higher.

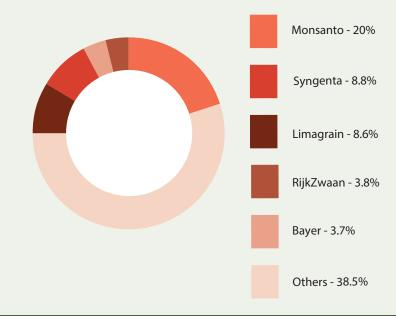


Figure 9:

Percentage of the tomato varieties in the EU common catalogue maintained by the top 5 companies in the tomato sector, November 2013<sup>77</sup>

<sup>73.</sup> Commission staff working document: impact assessment accompanying the document proposal for a regulation of the European Parliament and of the Council on the production and making available on the market of plant reproductive material, European Commission, May 2013, Brussels, http://ec.europa.eu/dgs/health\_consumer/pressroom/docs/proposal\_aphp\_ia\_en.pdf

<sup>76. &</sup>quot;In the European Union, the most important vegetables in terms of production are tomatoes (around 16.8 million tonnes), carrots (around 5.3 million tonnes) and onions (around 5.4 million tonnes)", (extract from: *Agriculture and fishery statistics: Main results — 2009-10*, Eurostat, European Commission 2011, p. 60, http://epp.eurostat.ec.europa.eu/cache/ITY\_OFFPUB/KS-FK-11-001/EN/KS-FK-11-001-EN.PDF)

<sup>77.</sup> Own extrapolation based on data from the EU common catalogues of varieties of 'agricultural plant' and 'vegetable' species



#### The common seed variety catalogue and biodiversity

As described by the OECD, for species covered by EU Directives,

66

the registration of varieties in a Common Catalogue is a precondition for marketing seed of agricultural and vegetable crops in the EU. For a variety to be registered, it needs to be distinct, uniform and stable. It also needs to be tested according to national protocols or protocols of the Community Variety Rights Office or UPOV. Moreover, varieties of agricultural species need to meet the criteria for value of cultivation and use.

The aim of such legislation was "to ensure seed quality, to protect seed users from false specifications and to promote the use of high yielding varieties that would produce enough food for all European citizens"79. This legislation originates from the same time that the Common Agricultural Policy (CAP) was established, a time when Europe was facing the challenge of reconstruction and where the need to increase productivity in agriculture was perceived as a fundamental step to reach food security. At that time there was a solid conviction that a productivist paradigm<sup>80</sup> was the only solution for the agricultural and social challenges facing Europe. The marketing of seeds, from lists of species covered by EU Directives, is limited to registered varieties, where the registration criteria for these varieties are based on the so-called DUS (distinctness, uniformity and stability) criteria. The problem with this approach is that it only caters for seeds designed for industrialscale production<sup>81</sup>. Indeed the authorities decided to create a legislative system which guaranteed that consumers, i.e. farmers, would be provided with homogenised seed varieties that ensured a high level of productivity under industrial farming conditions, called "conditions de confort" in French82. On the other hand, those farmers and breeders who want to work with non-industrial varieties do so with many market uncertainties, mainly due to these legislative constraints. Indeed, the DUS criteria spelled out by the legislation have contributed to industrialising the food system and also to a loss of biodiversity.83

<sup>78.</sup> OECD Seed Scheme: a synthesis of International Regulatory Aspects that Affect Seed Trade, OECD, p.5-6, http://www.oecd.org/tad/code/internationalregulatoryaspectsseedtrade.pdf

<sup>79.</sup> Towards more crop diversity, adapting market rules for future food security, biodiversity and food culture, IFOAM EU group, May 2013, p. 4.

<sup>80. &</sup>quot;The Productivity Narrative's main assumption is that economic growth is the only way forward for human development. Issues such as social inequality, resource scarcities and pollution are not ignored, but rather considered as constraints thus ignoring the underlying complexity of socioecological systems. Demand is considered to be exogenous. The social impacts of new technologies, as reflected in IPR issues and market power, are underestimated. (extract from: Freibauer A., Mathijs E., Brunori G., Damianova Z., Faroult E., Girona i Gomis J., O'Brien L. and Treyer S., Sustainable food consumption and production in a resource-constrained world, the European Commission's Standing Committee on Agricultural Research (SCAR), February 2011, http://ec.europa.eu/research/agriculture/scar/pdf/scar\_feg\_ultimate\_version.pdf)

<sup>81.</sup> The DUS criteria and in general the current rules for the catalogue registration deny farmer varieties (farm-bred or farm-saved seeds) a legal status, but otherwise these criteria are very much in demand by the agribusiness industry and by the big retailers.

<sup>82.</sup> Kastler G, Les semences paysannes : situation actuelle, difficultés techniques, besoin d'un cadre juridique, Dossier de l'environnement de l'INRA n° 30, 2009, http://www7.inra.fr/dpenv/pdf/KastlerD30.pdf

<sup>83. &</sup>quot;By the 1990s in Ireland, 90% of the total wheat area is sown to just six varieties"

(Extract from Shiva V. et al, The law of the Seed, Navdanya International, 2013, p.11, http://www.navdanya.org/attachments/lawofseed.pdf)

For instance, a study published in 2011 by the Fondation pour la biodiversité, shows how "a very strong genetic homogenisation of common wheat in France (...) occurred principally as a result of the decrease in genetic diversity within the varieties cultivated from 1912 to 1964. Landraces<sup>84</sup>, genetically very diverse, have been progressively replaced by "old lines", far more genetically homogeneous, which were themselves replaced by genetically pure varieties. Since 1964, these "modern pure lines" have become the only varieties that can be sold commercially and are the only ones cultivated. This homogenisation raises the issue of the sensitivity of wheat crops with respect to current and future environmental changes (pathogens, drought, sustainable agricultural practices...)".85 France has been a major wheat growing country for centuries, while other crops such as maize only appeared relatively recently on a large scale in France. At world scale, the FAO estimates that "since the beginning of this century, about 75% of the genetic diversity of agricultural crops has been lost".86

It is important to state that simply increasing the number of varieties does not necessarily mean an increase in biodiversity if the genetic diversity between and within the varieties is relatively low. Additionally, the number of varieties in the catalogue is not an indicator of the number of varieties in the field. For example two almost identical varieties with little genetic variation bring no benefits for genetic/biological diversity. The Commission has tried to legislate solutions for biodiversity with two Commission directives published in 2008 and 2009, on conservation varieties<sup>87</sup> and varieties with no intrinsic value<sup>88</sup>, respectively. But there have been various problems with these directives, because their implementation has severely constrained the activities of those working with these varieties.

<sup>84. &</sup>quot;A landrace can be defined as a variable population of cultivated plants, which lacks formal crop improvement and is associated with the traditions of the people who grow it". Extract from *Preserving genetic resources in agriculture*, Achievements of the 17 projects of the Community Programme 2006-2011, European Commission, 2013, http://ec.europa.eu/agriculture/genetic-resources/publications/brochure-2013\_en.pdf

<sup>85.</sup> Extract from: Goffaux R., Goldringer I., Bonneuil C., Montalent P. & Bonnin I. (2011). Which indicators for monitoring genetic diversity in cultivated plants? A case study of common wheat cultivated in France during the 20th century. FRB report, 2011

<sup>86.</sup> Extract from *Human Nature: Agricultural Biodiversity and Farm-based Food Security*, H. Shand, study prepared by the Rural Advancement Foundation International (RAFI) for the Food and Agriculture Organization of the United Nations, December 1997, http://www.fao.org/sd/epdirect/epre0040.htm.

<sup>87.</sup> Commission Directive 2008/62/EC of 20 June 2008 providing for certain derogations for acceptance of agricultural landraces and varieties which are naturally adapted to the local and regional conditions and threatened by genetic erosion and for marketing of seed and seed potatoes of those landraces and varieties (Text with EEA relevance), European Commission, 2008, http://eur-lex.europa.eu/LexUriServ/LexUriServ.do?uri=CELEX:32008L0062:EN:NOT

<sup>88.</sup> Commission Directive 2009/145/EC of 26.11.2009 providing for certain derogations, for acceptance of vegetable landraces and varieties which have been traditionally grown in particular localities and regions and are threatened by genetic erosion and of vegetable varieties with no intrinsic value for commercial crop production but developed for growing under particular conditions and for marketing of seed of those landraces and varieties, http://eur-lex.europa.eu/LexUriServ/LexUriServ.do?uri=CELEX:32009L0145:EN:NOT



#### CONCLUSION

Who controls the food supply, controls the people

Dr. Henry Kissinger

Who controls the seed sector, controls the food sector

Dr. Vandana Shiva

What you're seeing is not just a consolidation of seed companies, it's really a consolidation of the entire food chain

Robert Fraley (Monsanto)

The EU seed market is a key part of the international seed market and is experiencing increasing concentration in many of its most economically relevant crops (in particular maize, vegetables, sugar beet). This is demonstrated by the high market share owned and controlled by a small number of transnational companies that dominate the specific crop markets. The tendency towards concentration and consolidation, both vertical and horizontal, is facilitated by economic structures and legislation that impede open access to this market by smaller breeders and seed producers, including newcomers.

Large companies such as Limagrain, KWS, Syngenta, Monsanto and Bayer have increased their market power in the European seed market by acquiring over the last 20 years many smaller and independent companies in the EU Member States. For example, Monsanto and Syngenta have acquired an important share of the EU vegetable seed sector. Limagrain and KWS have assumed an important role in cereals. Pioneer is the leader in sales of maize seed in the EU. This concentration process is still on going, especially in the new EU Member States.

These very few and globally relevant seed companies have also succeeded in controlling a large part of the European plant breeding sector.

From our analysis of the common EU catalogue of maize and tomato seeds, it is evident that a small number of companies control a huge percentage of the varieties that can be marketed in the EU. In the case of maize, just 5 seed companies have around 75% of the EU market share. In the case of sugar beet, just 4 companies own around 86% of the market and 8 companies together own 99% of the EU market.

Concentration is also evident in the wheat market, which is normally considered as a non-concentrated market. Two companies, Limagrain and KWS, have substantial market shares in this crop. Unfortunately in some sectors data are incomplete, not open for public scrutiny, and so do not permit a full understanding of the market shares of other large operators.

Is the EU seed market too concentrated? According to the American economist Philip H. Howard, a rule of thumb is that when four firms control 40% of a market, then that market is no longer competitive: "In a number of agricultural input industries this threshold has been exceeded in recent decades. It is estimated, for example, that the top four pesticide firms currently control 59% of the global market, and the top four seed firms control 56% of the global proprietary (e.g. brand-name) seed market".89

Why is this a negative evolution? First of all because of the potential risk of decreased agro-biodiversity on the fields and long-term food security. Secondly it will prevent competition and drive up input prices for farmers, as we have seen in both the EU, the US and elsewhere.

Howard states: "An important consequence is that when concentration reaches a certain threshold, the largest firms are able to ensure stable profits by ceasing to compete on the basis of price. This does not require gathering secretly together to fix prices (though this does occur), because firms of this size are able to simply signal their intention to raise prices or restrict output, with others following suit. The potential for highly concentrated markets to be non-competitive refers primarily to price and/or output, because competition may remain fierce in other arenas, such as expenditures on advertising, and research and development. One motivation for continuing competition in these arenas is that they serve as barriers to entry to other firms, thus protecting an oligopoly's high rate of profit." 90

Various other recent reports<sup>91,92</sup> indicate that the level of concentration differs from crop to crop, but nevertheless the so-called Herfindahl Index (HHI, used to calculate the level of market concentration) is under 1000 is for some crops but for others well above 1500, which indicates concentrated markets.<sup>93</sup>

<sup>89.</sup> Visualizing Consolidation in the Global Seed Industry: 1996-2008, P. H. Howard, Sustainability 2009, 1, 1266-1287 Who Owns Nature? Corporate Power and the Final Frontier in the Commodification of Life, ETC Group, Ottawa, CA, USA, 2008.

<sup>90.</sup> Philip H. Howard, Visualizing Consolidation in the Global Seed Industry: 1996-2008, Sustainability journal, 2009, 1, 1266-1287, Basel. p. 1270, http://www.mdpi.com/2071-1050/1/4/1266/pdf

<sup>91.</sup> Schenkelaars et al, 2011, 'Drivers of Consolidation in the Seed Industry and its Consequences for Innovation'

<sup>92.</sup> Evolution de L'organisation de la recherche et du secteur des semences, Fugeray-Scarbel & Lemarie. 2013

<sup>93.</sup> If one would calculate the HHI for GMO crops, this would be much higher for the simple reason that the number of biotech-patents are mostly owned by only 4 companies: Monsanto, Dupont, Syngenta and Bayer. It is precisely one of the many reasons why Greens as a political group have always been consistent in their opposition to biotech-agriculture.



As Howard notes, the ongoing consolidation in the seed market "is not an inevitable process". According to the scholar it occurs "when differential market success accrues additional advantages to leading firms (such as economies of scale) that snowball into even greater market success (often at the expense of their competitors). The process may also be assisted by government policies, particularly when economic power translates into political power: larger firms are more successful in lobbying for government actions that result in an uneven playing field, to the benefit of the big. The result of these positive feedback loops is that circuits of accumulation become even more concentrated, or controlled by fewer and fewer players."94

The analysis carried out in this study allows us to draw the conclusion that the EU, along with the rest of the world, is experiencing a process of unacceptably increasing concentration in the seed market. The 7000 seed companies operating in the EU, to which the EU Commission and ESA frequently refer when denying that the process of over-concentration is occurring, are principally seed producers/multipliers and traders rather than breeders, and they are increasingly being bought up or becoming dependent upon a few huge companies. Furthermore, in the breeding sector it is hard for newcomers to enter and for smaller operators to survive. So this needs policy making that addresses the real situation and takes long term biodiversity, resilience of farming systems and future generations into account, and not the "myth of the 7000 companies".

The EU Common Catalogue as such has not protected the EU seed market from this global concentration process, but has obliged multinational companies to adapt their strategies to this market by focusing on acquiring local companies and on improving hybrids of conventional varieties. From an agro-biodiversity point of view, the system in place has put up many barriers to the small organic breeders, farmers and other operators that work in non-industrialised production. The work of those actors could be recognised by legislation which was not based on criteria tailored for industrial production: this could be an opportunity to create an environment of small enterprises working with varieties designed for more sustainable agriculture without agrochemical inputs.

In that sense, public breeding and research could play an important role re-orienting investment into another kind of agricultural productivity. But it is clear that if the system continues functioning as it does today, or even gets worse along the lines of the seed marketing regulation proposed by the Commission, it would be almost impossible to find seeds in the future that are not bred for agro-chemical, industrial scale production.

The global trend towards adopting biotechnologies into intensive agricultural production and strong IPR protection is reinforcing the abovementioned consolidation and concentration process of the biggest companies, which are currently able to provide highly sophisticated technology platforms. Biotechnology in particular is a business model for big companies. This is because corporations, notably with the support of public funds, can easily afford those kind of investments.

It is clear that much of the US political and agricultural lobby interest in the on-going TTIP negotiations<sup>95</sup> lies in the USA's desire to speed up the EU's slow approval process and labelling standards for biotech products. 96 This attempt by transnational biotech companies, to bypass the normal democratically-decided procedures, could have an even bigger impact on the market structure of the EU systems of seed supply and food systems, by further increasing the market power of the seed giants.

<sup>94.</sup> Philip H. Howard, Visualizing Consolidation in the Global Seed Industry: 1996-2008, Sustainability journal, 2009, 1, 1266-1287, Basel. p. 1270, http://www.mdpi.com/2071-1050/1/4/1266/pdf

<sup>95.</sup> TTIP is the proposed EU-US Transatlantic Trade and Investment Partnership

<sup>96.</sup> A Brave New Transatlantic Partnership The proposed EU-US Transatlantic Trade and Investment Partnership (TTIP/TAFTA), and its socio-economic & environmental consequences, K. Bizzarri, Seattle to Brussels Network (S2B), October 2013, http://corporateeurope.org/sites/default/files/attachments/brave\_new\_transatlantic\_partnership.pdf

33

What can we expect in case of a policy status quo? In the absence of significant changes in the forces affecting the global seed industry, Howard expects "consolidation to continue at a rapid pace. Industry analysts note that for remaining independent seed companies many of them may have to consider strategic alliances or exit strategies. Based on trends in other industries, this will eventually result in a stable oligopoly, with perhaps as few as 2 to 4 firms or clusters of firms. Monsanto is most likely to remain as one of these, due to its dominance in traits with intellectual property protections, and willingness to aggressively and strategically exert their economic and political power to increase profits. The pharmaceutical/chemical/seed oligopoly has already achieved high market shares for major crops in industrialized countries, as well as in countries with large, emerging markets. Strategies of accumulation will continue to extend the commodification process to all seeds, and an increasing number of countries, however. In addition, oligopolies will become even more dominant across multiple farm input and output sectors through the further coalescence of food chain clusters." <sup>97</sup>

This is clearly not the way to go for a healthy and sustainable European agricultural system. Sustainable agricultural or agro-ecological practices of saving seed and replanting on farm level are at direct odds with increasing profits and power of the global seed giants. "Increasing the opportunities for renewable agriculture requires reversing these trends, but such a reversal is unlikely unless major political and economic changes are enacted," concludes Howard. Given the importance of the issue, EU institutions ought to provide better tools in order to reverse these trends, and could start at the very least by recognising the seriousness of the issue, rather than citing statistics provided by the big players of the seed industry.

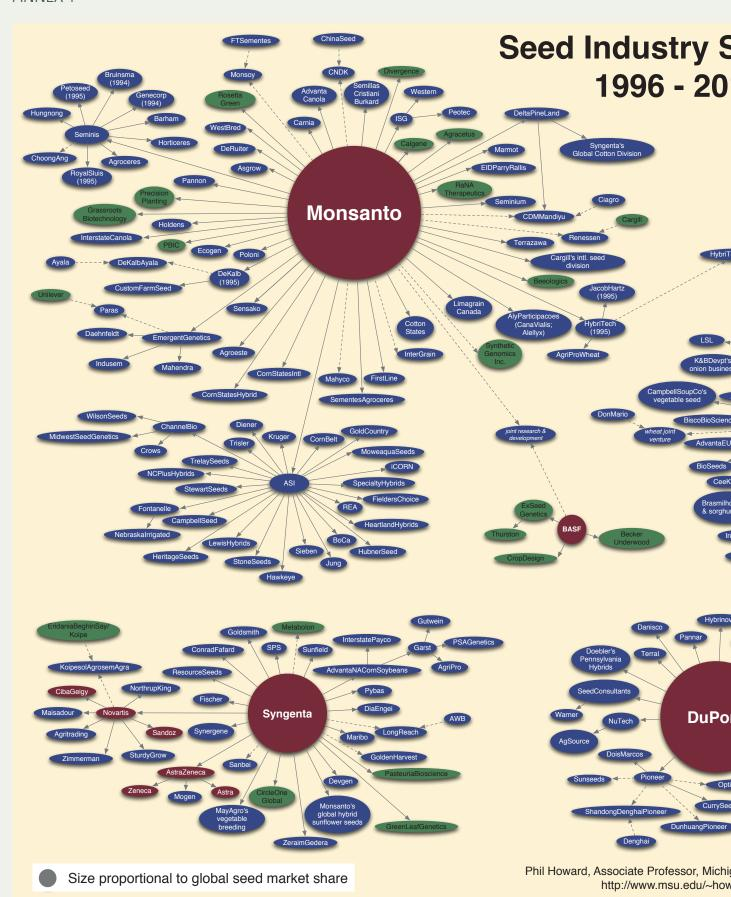
EU law-making should be done with a clear and transparent picture of a situation. In this case, it is crucial that the European Commission's competition authorities start a preliminary antitrust investigation into the seed market concentration, as was started by US authorities.

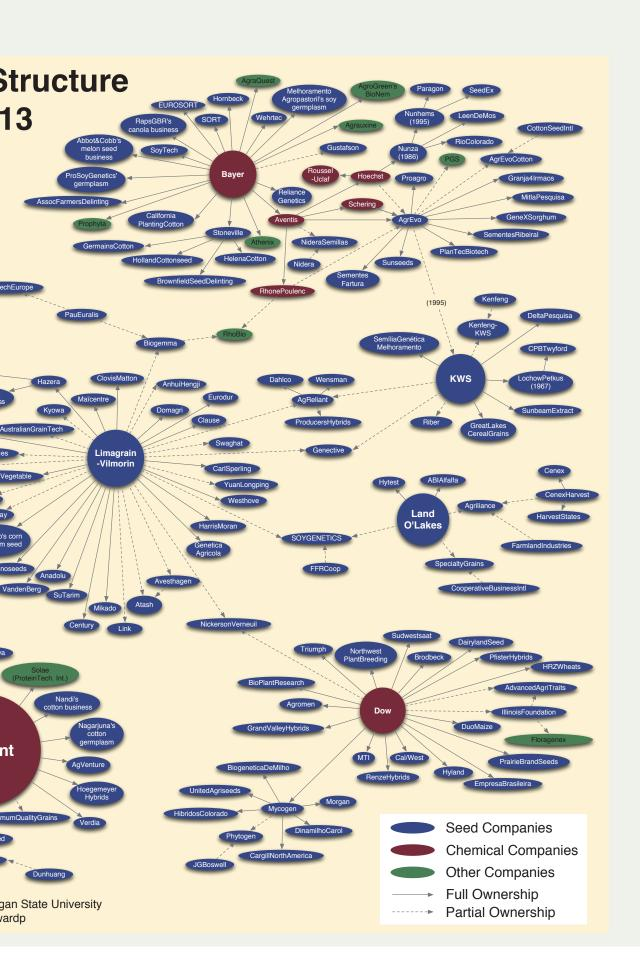
In addition, it should be investigated whether the genetic diversity of varieties on the EU market has increased or decreased, as the Dutch government was advised in March 2011<sup>98</sup>. Furthermore, the European Commission should investigate if the number of varieties in the EU Common Catalogue, rather than being inappropriately used as an indicator of genetic diversity, is not in fact obscuring a shrinking of genetic variation, which has negative consequences for long-term food security.

<sup>97.</sup> Philip H. Howard, Visualizing Consolidation in the Global Seed Industry: 1996-2008, Sustainability journal, 2009, 1, 1266-1287, Basel. p. 1281, http://www.mdpi.com/2071-1050/1/4/1266/pdf

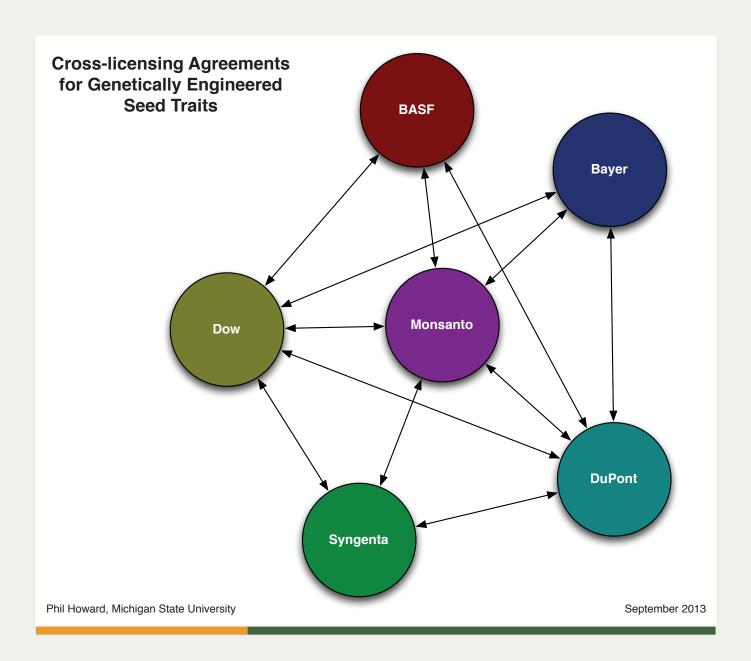
<sup>98.</sup> COGEM is the Netherlands Commission on Genetic Modification, an independent scientific advisory committee composed of scientists, who submitted policy suggestions to the Dutch government in March 2011 (www.cogem.net)

#### **ANNEX 1**





#### ANNEX 2



**37** 

#### NOTES



NOTES

#### NOTES





This study shows that the EU market — in reality a number of smaller Member State markets - is undergoing a concentration process, with some member states becoming much more concentrated than others. We use examples to illustrate this, by describing snapshots in two EU member state markets in different stages along this process, France and Poland, using the seed lobby's own information. While this concentration process is occurring, we increasingly see dominant seeddominant global seed companies, in close collaboration with dominant global agrochemical companies, tailoring seeds to be dependent on those agrochemical inputs. It is without doubt a globalised market, where arms of global corporations use their worldwide networks to obtain, breed, multiply and distribute their seed: for example, source material may come from Italy, breeding and testing with pesticides may happen in Germany, multiplication may occur in Mexico, packaging in USA, and finally retail in the EU. Given this, we must not lose sight of the global picture which provides cause for concern, as the biggest 10 companies own up to 75% of the worldwide market share.

This study also reveals that the misleading figure of «7000 seed companies», quoted extensively by the corporations and politicians to imply so many breeders, applies not only to breeders, but also to multipliers, processing/treating companies and traders, collectively labelled the 'European seed industry'.

It sheds light upon some of the markets for individual crops or groups of crops within the seed sector, where different rates of concentration can be seen. For example, although the wheat market is dominated to a lesser degree, in the extreme case of the UK, 45% of the market share belongs to a single company; meanwhile 95% of the EU vegetable seed market is in the hands of just 5 companies.

The question is therefore: is the EU seed market really as diversified as the European Commission wants lawmakers and the general public to believe? Or is this market in fact transforming rapidly from a seed sector with a large number of competing small firms and farmers into an oligopoly, increasingly dominated by a small number of transnational agro-chemical-seed firms?

January 2014

Author: Ivan Mammana Cover Illustration © Meriel Jane Waissman Graphics and infographics © Elisabeth Meur and Ivan Mammana www.greens-efa.eu www.eat-better.eu